

40 000 - 50 000 KG



THE SOLUTION TO YOUR APPLICATION NEEDS

13 22 54 aalhysterforklifts.com.au

BUILT ON EXPERIENCE

The H40-50XM-16CH range of dedicated container

handlers is the 6th generation of a proven machine.

These trucks build on more than 40 years of Hyster experience in providing solutions to the container handling industry.



- Container handlers equipped with a mast are receiving renewed interest from terminal operators, because these 'first row container stackers' perform container shunting operations faster than most reachstackers.
- The 'masted' Hyster H40-50XM-16CH trucks represent a refreshing concept, purposely developed to deliver these high 'box-rates' in first row stacking operations, at the lowest possible operational costs.
- The location of the operator compartment towards the rear of the machine - is unique and unconventional.
- Although well accepted on empty container handlers, Hyster was the first manufacturer to apply the rearmounted cab concept for laden container handlers, as it provides truly excellent all-round visibility.

- The key benefit of this layout is that any obstruction to the operator's forward visibility is greatly reduced.
 Forward visibility is comparable to most reachstackers.
 Rearward visibility is outstanding.
- The H40-50XM-16CH series of 'first row container stackers' have been developed using the experiences gained through the manufacture to-date of over 1000 Hyster 'masted' container handlers.
- Constructed using proven components, these trucks feature the chassis and the complete drivetrain of the Hyster ReachStacker.





HANDLING TRUCKS

VISIBILITY

- The rear-mounted cab position offers an optimum level of allround visibility that is unique in this product segment.
- The driver is able to maintain a complete 40ft container in his line of sight, during the entire handling operation with minimal head movement.
- The driver has an excellent view of the job at hand, not only thanks to the cab position itself, but also the extensive glass area and the position of the dash display (mounted on the right hand side). Upward visibility is also virtually free from obstruction, thanks to a clever overhead guard design.
- The 'Vista' mast has extremely wide-spaced channels that allow for greater visibility.



PERFORMANCE

Fast, economic handling is the prime benefit of the Hyster 'first row stacker' container handler.

LADEN CONTAINER

- Due to the simplicity of the 'straight lift' mast movement and high lifting speeds, these container handling machines perform 'container-shunting' operations faster than most reachstacker type machines.
- The fastest spreader (dis)engagement to/from containers is enhanced by the spreader's floating twistlocks, free mechanical articulation and sideshift movement. Automatic twistlock locking, the lift and overlowering inhibitor and spreader rotation and reach are all important standard features that help boost productivity.
- Automotive style driver layout and logical joystick type combi-control help the operator to sustain a high performance level.
- Endurance is also provided through the truck's cooling system that is suitable for operation in ambient temperatures up to 50°C. The hydraulically driven cooling fan only operates on-demand, consuming less energy, improving fuel economy and reducing average noise.






POWER AND PERFORMANCE

STAGE IIIB ENGINE:

For use mainly within EU (European Union) countries, trucks with Stage IIIB diesel engines have significantly reduced exhaust gas emissions. Also by applying Hyster Intelligent Design criteria, these trucks are not only cleaner running but also more economical, achieving up to a 20% fuel saving.

NOTE: A Stage IIIB engine must run on Ultra Low Sulphur Diesel (ULSD) fuel, with a maximum of 15 ppm

- The new Stage IIIB compliant Cummins QSL9 9-litre engine has a maximum performance of 276 kW (370 Hp) at 1900 rpm and maximum torque of 1491 Nm at 1500 rpm.
- The transmission available as standard with the engine is the TE-27 series, with the TE-32 available as an option, featuring 4-speeds with APC216 automatic gear shifting, protective forward-reverse shifting lock-out and transmission protection system.



LADEN CONTAINER HANDLING TRUCKS

POWER AND PERFORMANCE

STAGE IIIA ENGINE:

This existing diesel engine conforms to Stage IIIA emission standards and will be supplied into markets where the NRMM (Non Road Mobile Machinery) Stage IIIB legislation does not apply.

- The Stage IIIA Cummins QSM 11 6-cylinder diesel engine features a turbo-intercooler engine delivering 224 kW (300 Hp) at 1800 - 2100 rpm.
- Very smooth torque characteristic, with max. 1424 Nm between 1000-1400 rpm, resulting in excellent lifting and acceleration power, combined with low fuel consumption.
- Engine protection system, with derate function on high coolant temperature and/or low oil pressure.
- Heavy-duty air cleaner, with two-stage filter plus a cyclonic pre-cleaner, suitable for dusty operating environments.
- Cooling system suitable up to 50°C. The hydraulically driven cooling fan only operates on-demand, consuming less energy, improving fuel economy and reducing average noise.
- Fuel Tank: 890 litres.

TRANSMISSION

- The S.O.H. model TE-27 powershift transmission has fully automatic 'APC216' soft-shift 4-speed gear change and an electronic 'inching' function, plus a protective lock-out, to help prevent forward to reverse shifting while on the move.
- Back-up alarm sounds when in reverse gear.

AXLES

 Drive axle with double reduction and one-piece drive shafts, with multiple wet disc brakes with cooling system.

BRAKES

- Service brakes: Oil cooled, multiple wet disc brakes on the front wheels, hydraulically charged by accumulator, with cooling system.
- Parking brake: Spring actuated and hydraulically released, acting on the drive shaft. Parking brake is automatically applied when hydraulic pressure falls below 100 bar.
- Steer axle with single steering cylinder and nonadjustable tierods. Wheel nut protection.
- 18.00 x 25 wheels fitted all-round.





HYDRAULIC SYSTEM

- E-hydraulics, proportional controls and optional soft start / stop improve controllability and durability.
- Pumps: Two variable-displacement piston pumps, with a total performance of maximum 585 l/min.
- Hyster two-speed system with regenerative function results in high lift speeds.
- Leak-free ORFS (O-ring) type fittings are used throughout the whole machine.
- When hydraulic temperature is too low for operating conditions, the engine will derate. To prevent overheating of the hydraulic oil, an option is available which will reduce truck speed, giving time for the oil to cool down to the correct operating temperature.
- Filtration: Extremely efficient filtration, with new breathers.
 Full-flow return line filter with 5 micron cartridge on the main system, plus in-line pressure filter with 5 micron on power assist and support systems.
- Large oil cooler for the hydraulic system, suitable for working in ambient temperatures of up to 50°C.
- 6000 hrs oil service interval means lower service cost.
- Hydraulic oil tank: 600 litre useable volume, with level and temperature gauge and magnetic drain plugs, providing additional cooling and reserve capacity.
- Hydraulic control program for easy status and diagnostics and custom settings. Hydraulic temperature protection means lower service costs and improved uptime.

SPREADER SPECIFICATIONS

Hyster 20'-40' Telescopic top lift spreader for handling ISO containers with a height of 8' to 9'6", features:

- Pendular floating ISO twistlocks.
- Automatic twistlock locking (manual locking also possible).
 Unlocking is done manually.
- 434 mm total sideshift 217 mm each side.
- 5° Free mechanical sideways articulation (horizontal selflevelling).
- 9° Hydraulic powered slew (4.5° each side) or 210 mm of forward / backwards reach movement.
- Twistlock indicator flags on the spreader corners.
- Twistlock indicator lights in the cab, and on the spreader.
- Twistlock lock-out device, built into the spreader, to help prevent: - engaging a container by less than 4 corners, unlocking when carrying a container.
- Lift interrupt system, to prevent lifting a container with partially turned twistlocks.
- Anti-slack function to help prevent the mast over-lowering / the lift chains slackening.
- 'Gather guides' near the two rear twistlocks, for easier spreader engagement.
- 4 Lifting eyes, on the 4 corners of the end-beams of the telescopic container spreader, for lifting general cargo.
- 2 Wide-beam work lights on the spreader, pointed to the rear twistlocks.



OPERATOR COMPARTMENT

HYSTER 'VISTA' CAB WITH INDUSTRY LEADING COMFORT AND VISIBILITY.

COMFORT:

- Optional air-conditioning with manual temperature control or climate control.
- Filtered fresh air inlet.
- Heater with 3-stage blower.
- Spacious rubber floored, easy to clean operator compartment is mounted on anti-vibration isolators and features a low noise level of only 73 dB(A) at drivers ear.
- Fully adjustable suspension seat with armrests, high backrest and safety belt. (Optional: air-suspension seat).
- Sliding windows in cab doors.
- Door locking device while driving with the doors open.

CONTROLS:

- Seat mounted console with joystick.
- Joystick control for lift, tilt and spreader functions sideshift, rotation / slewing and reach / retract. (twistlock locking is automatic). Proportional control for spreader rotation function. Functions operated by separate toggle switches are spreader telescoping and twistlock unlocking.
- Directional lever with forward / reverse shifting protection.
- Auto-shift function (manual shifting possible).
- Finger light steering. Steering column adjustable in height and angle. Small steering wheel with spinner knob.
- Responsive hydraulic brakes and automotive style pedal layout.
- Automatic 'throttle-up' function when lifting: When operating the lifting function, either when not in gear or when the inching pedal is pushed, the engine automatically revs up to 1800 rpm. When in gear, the 'auto-throttle-up' function is deactivated. This gives additional fuel savings as the optimum engine rpm is 'auto-matched' to the hydraulics performance requested by the operator.
- Optional drive speed on load limits vehicle speed between
 7 km/h and maximum speed, depending on load weight
 and height. It can be set to user preferences.
- Improved controllability of functions:
 - Optional pre-defined user modes (smooth, medium, or direct).
 - Optional soft start/stop of hydraulic functions.







LADEN CONTAINER HANDLING TRUCKS

OPTIONAL EQUIPMENT

- 2-High stacking configuration: Equipped with min. 4270 mm BOF lift height mast (lowered height 5106 mm).
 Fitted with a 650 mm lower cab position (to enable clear through mast visibility underneath a 2-high raised 9'6" high container). Includes tilting cab for service access.
- Special paint (RAL) colour(s).
- Radial type tyres.
- Central greasing system, on truck and spreader.

OPERATOR CONVENIENCE / CAB OPTIONS

- Mast tilt indicator (mechanical).
- Deluxe air suspended seat, instead of mechanically suspended seat. Also available with seat heating.
- Air-conditioning system integrated into the heating and ventilation system It is available with either manual temperature control or climate control. Sunshade screens are fitted on the top and rear windows.







SPREADER OPTIONS

- Half-high mounted dedicated carriage & spreader, to also handle 4' and 4'3" half-height containers. A mast with min. 1.22 m more lift height is selected to keep the same total maximum container stacking height.
- Extra load distance of 127mm on a high-mounted dedicated carriage & spreader. The extra distance may facilitate easier handling from/on wide railway wagons.
- 30' Automatic stop, required for handling
 (a) 30' container(s).
- 4 Extra lifting eyes underneath the centre of the spreader.

(Note: 4 corner lifting eyes are standard)

SERVICE ACCESS

- Engine and transmission check points are directly accessible via two top covers.
- Engine, transmission and hydraulic components are easily accessible by lifting off the aluminium top covers.
- Large compartments doors and openings are situated on both sides of the machine.



H40XM-16CH, H44XM-16CH, H48XM-16CH, H50XM-16CH

1.1	Manufacturer	HYS	TER	HYS	TER	HYS	TER	HYS	TER	
1.2	Model designation		H40XN	I-16CH	H44XN	-16CH	H48XM-16CH Diesel		H50XM	I-16CH
1.3	Power: Battery, Diesel, LPG, Electric mains		Die		Die				Diesel	
1.4	Operation: manual, pedestrian, stand, seat, orderpicker	Seat		Seat		Seat		Seat		
1.5	Load capacity	Q(kg)	34,700	31,900	39,600	35,600	40,000	39,400	40,000	40,00
1.6	Load centre	c (mm)	1,400	1,610	1,400	1,610	1,400	1,610	1,510	1,720
1.8	Load distance	x (mm)	87	70	87	70	87	70	90	00
1.9	Wheelbase	y (mm)	5,9	00	5,9	00	5,9	000	5,9	00
2.1	Unladen weight	kg	kg 60,963		63,560		67,685		73,400	
2.2	Axle loading with load, front / rear		90,065 5,598		94,940 8,220		101,202 6,483		104,091 9,302	
2.3	Axle loading without load, front / rear	kg	40,843	20,120	40,100	23,460	44,462	23,223	47,249	26,14
3.1	L = pneumatics, V = solids, SE = pneumatic-shaped solids		L 18.00 x 25 18.00 x 25		L 18.00 x 25 18.00 x 25		L 18.00 x 25 18.00 x 25		L 18.00 x 25 18.00 x 25	
3.2	Tyres size, front									
3.3	Tyres size, rear									
3.5	Number of wheels, front / rear (X driven)		x 4	2	x 4	2	x 4	2	x 4	2
3.6	Track width, front b10 (3,030		3,030		3,030		3,030	
3.7	Track width, rear	b11 (mm)	3,0	75	3,0	75	3,0	75	3,0	75
4.1	Mast tilt: forward / backwards	degree	6°	10°	6°	10°	6°	10°	6°	10°
4.2	Height of mast lowered	h1 (mm)	6,5	84	6,5	84	7,9	56	7,9	93
	Minimum height of twistlocks (mast lowered)	h13(mm)	22	80	22	80	228	80	22	80
4.4	Lift height	h3 (mm)	7,010	3 high	7,010	3 high	9,755	4 high	9,755	4 hig
4.5	Height of mast, extended	h4 (mm)	10,576		10,576		13,321		13,321	
4.7	Cab height	h6 (mm)	4,660		4,660		4,660		4,660	
4.8	Seat height	h7 (mm)	3,525 10,330		3,525 10,330		3,525 10,330		3,525 10,485	
4.19	Overall length	I 1 (mm)								
4.20	Length without spreader 12 (mm)		7,710		7,710		7,710		7,740	
4.21	Overall width	b2 (mm)	4,200		4,200		4,200		4,200	
4.23	Spreader type			0' - 40')' - 40'	ISO 20		ISO 20	
4.24	Pile slope	degree	+/-2,5° mechanically		+/-2,5° mechanically		+/-2,5° mechanically			mechani
4.24	Overall width, 20' spreader b3 (mm) Spreader slew and reach 14 (mm)		+/- 4.5° / 210 mm		6,100 +/- 4.5° / 210 mm		+/- 4.5° / 210 mm		6,100 +/- 4.5° / 210 mn	
4.20	Side shift movement b8 (mi		432 (+/- 216)		432 (+/- 216)		432 (+/- 216)		432 (+/- 216)	
4.31	Ground clearance, under mast with load		458		458		458		357	
4.32	Ground clearance, centre of wheelbase	m1 (mm) 458 458 m2 (mm) 335 335			33		240			
4.33	Stacking aisle, 20' / 40', without operating clearance	Ast (mm)	11,430	14,045	11,430	14,045	11,430	14,045	11,595	14,04
4.33	Stacking aisle, 20' / 40', with 200 mm operating clearance	Ast (mm)	11,630	14,245	11,630	14,245	11,630	14,245	11,795	14,24
4.33	Stacking aisle, 20' / 40', with 10% operating clearance	Ast (mm)	12,575	15,450	12,575	15,450	12,575	15,450	12,755	15,45
4.35	Turning radius	Wa (mm)	7,875		7,875		7,875		7,875	
4.36	Distance from centre of truck to centre of inner turning circle b13 (mm)		2,690		2,690		2,690		2,690	
5.1	Travel speed with / without load	km/h	20	22	20	22	20	22	20	22
5.2	Lifting speed with / without load with Stage IIIA QSM engine @ 2100 rpm ●	m/s	0.24	0.26	0.24	0.26	0.24	0.26	0.24	0.26
5.2	Lifting speed with / without load with Stage IIIB QSL engine @ 2000 rpm	m/s	0.25	0.27	0.25	0.27	0.25	0.27	0.25	0.27
5.3	Lowering speed with / without load	m/s	0.50	0.50	0.50	0.50	0.50	0.50	0.50	0.50
5.5	Drawbar pull with / without load †	kN	312	228	310	241	310	241	309	254
5.8	Gradebility with / without load ◆	%	29	40	26	40	25	38	24	39
5.10	Service brake		Oil-immers	sea drakes	Oil-immers	sea drakes	Oil-immers	eu drakes	Oil-immers	sea Drake
7.1	Engine manufacturer / type	Cummins QSM11 (Stage IIIA) / Cummins QSL9 (Stage IIIB)								
7.2	Engine power, in accordance with ISO1585,									
	Stage IIIA: max @ 1800 rpm / nominal @ max 2100 rpm				Stage IIIA: 224 (300) / 216 (290); optional Stage IIIA: 272 (365) / 261 (350)					
	Stage IIIB: max @ 1900 rpm / nominal @ max 2100 rpm	kW (hp)			"Stage IIIB: 276 (370) / 261 (350)					
7.3	Governed speed	min'1		2,100						
7.4	Number of cylinders / displacement	/ cm3			QS	M11: 6 / 10800	QSL9: 6 / 89	900		
8.1	Drive control				4-speed	autoshift SOH	TE27 optional	SOH TE32		
8.2	Working pressure for attachments	bar	235							
8.3	Oil flow for attachments	I/min	90							
0.0										

dB (A)

QSM11: 78 QSL9: 73

Equipment and weight:

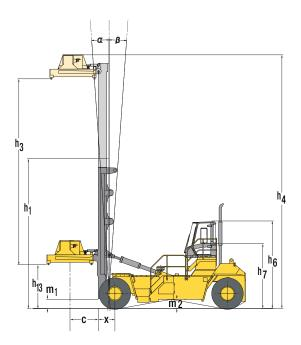
8.5

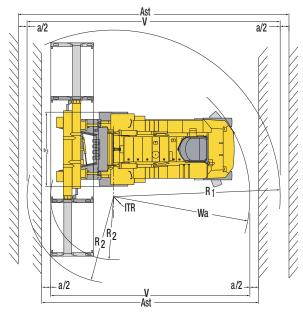
Noise level L_{PAZ}, inside cab, per EN12053 ❖

Towing coubling model / type

Weights (line 2.1) are based on the following specifications: Complete truck with cab, pneumatic tyres, mast as specified, dedicated carriage and 20'-40' spreader.

Truck Dimensions





r1 = radius of swing of container rear corner

r2 = radius of swing of container front corner

Wa = outside turning radius of the truck

a = total operating clearance, a/2 is operating clearance at each side

a = 10% of V

V = (theoretical) 90° stacking aisle width, no intrusive stacking

= r2 + the larger of r1 or Wa

 $\mbox{Ast} = \mbox{(practical)} \ 90^{o} \ \mbox{stacking aisle, no intrusive stacking and with clearance}$

= V + a = V + 10%

NOTE:

Specifications are affected by the conditions of the vehicle and how it is equipped, as well as the nature and condition of the operating area. If these specifications are critical, the proposed application should be discussed with your dealer.

- Gradeability figures (line 5.8) are provided for comparison of tractive performance, but are not intended to endorse the operation of the vehicle on the stated inclines.
 Follow instructions in the operating manual regarding operation on inclines.
- Drawbar pull performance figures are only indicative for comparison purpose. These performances are only possible for a short period of time.
- Lift speeds with 365kW engine
- LPAZ, measured according to the test cycles and based on the weighting values contained in EN12053

All specifications and capacities quoted in the mast and capacity information tables are valid for trucks equipped with a Hyster container handling attachment and for handling ISO containers, which are 8' wide and 8'6" - 9'6" high.

Hyster products are subject to change without notice. Lift trucks illustrated may feature optional equipment. The capacities quoted are in conformance with standards ISO 1074 and 10525.

C € Safety: This truck conforms to the current EU requirements.

LADEN CONTAINER HANDLING TRUCKS

MAST AND CAPACITY INFORMATION

	Stacking height & container	Recomm. Mast lift height BOF (mm)	Mast lowered height (mm)	Maximum under twistlocks (mm)	H40XM-16CH	H44XM-16CH	H48XM-16CH	H50XM-16CH	
	height				spreader reach retracted/extended	spreader reach retracted/extended	spreader reach retracted/extended	spreader reach retracted/extended	
HIGH	8'6"	7010	6476	9290	37100 / 33400	39900 / 35950	40000 / 40000	N/A	
3 HI	9'6"	7010				39900 / 33930	400007 40000		
4 HIGH	8'6"	9755 7847		12035	35300 / 31750	39300 / 35400	40000 / 39590	40000 / 40000*	
4 HI	9'6"	3733	1041	12000	33330 / 31730	33300 / 33400	400007 33330	400007 40000	
HIGH	8'6"	10050	9332	14930	N/A	N/A	20240 / 25240*	40000 / 40000*	
2 H	9'6"	12650				N/A	38340 / 35310*		

^{*5-}High mast and the H50.00XM-16CH are with: Heavy Duty mast and 30 mm extra load distance on dedicated carriage

- Stacking heights up to 5-high 9'6" containers.
- Ability to stack up to 40 tonne containers.
- Hyster 2-stage 'Vista' mast has large channel overlaps to ensure excellent strength and durability and to minimize flexing during stacking.
- Wide mast and front axle gives immensely improved forwards visibility and added sideways stability for stacking heights up to 5-high 9'6" containers.

 Uniquely simple routing of the hydraulic functions over the mast to the spreader, by only two hoses and two cables.









Branches

VICTORIA

Melbourne - Springvale (Head Office)

- 1574 Centre Rd Springvale, VIC, 3171
- **(** [03] 9547 8000

Melbourne - Truganina

- 42–44 Jessica Way Truganina, VIC, 3029
- [03] 9394 4000

TASMANIA

Tasmania

- \$7a Devonport Road Spreyton, TAS, 7310
- **(** [03] 6427 3966

NEW SOUTH WALES

Sydney (State Office)

- 219 Newton Rd Wetherill Park, NSW, 2164
- **(** [02] 8788 1777

Riverina

- 5 Favell Street Griffith, NSW, 2680
- **(** [02] 6962 7343

Newcastle

- 3/46 Munibung Rd Cardiff, 2285
- **(** [02] 4954 7724

WESTERN AUSTRALIA

Perth (State Office) Unit 1, 1-9 Kurnall Road Welshpool, WA, 6106

[08] 9352 9200

QUEENSLAND

Brisbane (State Office)

- Q 11 Lombank Street Acacia Ridge, QLD, 4110
- ([07] 3373 5111

Rockhampton

- Q 62 Glenmore Road Park Avenue, Rockhampton QLD 4700
- **(** [07] 4922 8874

Townsville

- 39 Duckworth Street Garbutt, QLD, 4814
- ([07] 4778 2000

SOUTH AUSTRALIA

Adelaide (State Office)

- Q 18-22 Churchill Rd. Nth. Dry Creek, SA, 5094
- ([08] 8360 3444

Mt. Gambier

- 1 Avey Road Mt. Gambier, SA, 5290
- **(** [08] 8725 7809

Service Centres

VICTORIA

Bendigo Warrnambool Ballarat Shepparton Wodonga Mildura

TASMANIA

Hobart Launceston Burnie

NEW SOUTH WALES

Dubbo Griffith Tamworth Newcastle Wollongong Canberra Tumut Bathurst Wagga Wagga Albury Gosford Coffs Harbour

SOUTH AUSTRALIA / NT

Riverland Darwin

QUEENSLAND

Rockhampton Mackay Cairns Gladstone Townsville Mt Isa Toowoomba Gold Coast Sunshine Coast

WESTERN AUSTRALIA

Margaret River Karratha

